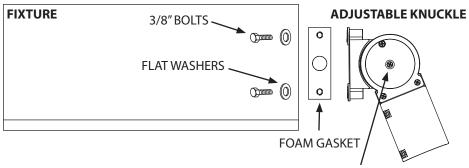
TECHLIGHT FIXTURE MOUNTING INSTRUCTIONS

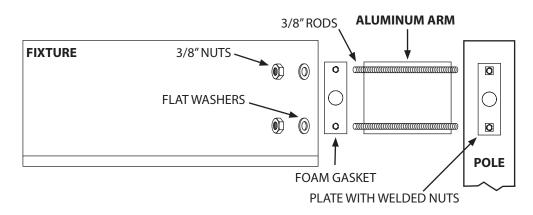
ADJUSTABLE KNUCKLE (2AF, 3AF)



TORQUE TO 25 FT LB (DO NOT EXCEED); THIS SHOULD NOT BE EXCEEDED AS IT COULD CAUSE DAMAGE. THIS PRODUCT WAS DESIGNED TO MOUNT TECHLIGHT PRODUCT WEIGHING UP TO 65 POUNDS. ANY ATTEMPT TO EXCEED THIS WEIGHT AMOUNT MAY CAUSE FAILURE.

TECHLIGHT FIXTURE MOUNTING INSTRUCTIONS

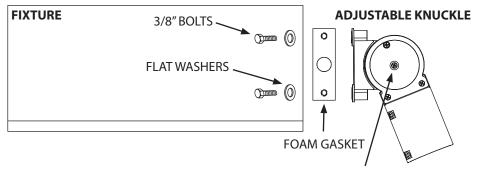
EXTRUDED ARM (SSA-S, SSA-M, SSA, VSA-S, VSA)



THESE INSTRUCTIONS DO NOT COVER ALL DETAILS OR VARIATIONS IN EQUIPMENT, NOR DO THEY PROVIDE FOR EVERY UNCERTAINTY RELATED TO INSTALLATION, OPERATION, MAINTENANCE, OR MOUNTING CONTINGENCY. SHOULD SPECIFIC PROBLEMS OCCUR THAT ARE NOT COVERED SUFFICIENTLY FOR THE PURCHASER'S PURPOSE, CONTACT TECHLIGHT FOR ADDITIONAL PRODUCT OR APPLICATION INFORMATION. IMPROPER INSTALLATION AND/OR UTILIZATION MAY VOID MANUFACTURER'S WARRANTY.

TECHLIGHT FIXTURE MOUNTING INSTRUCTIONS

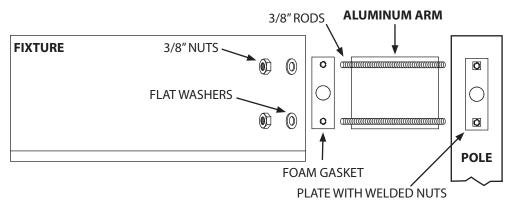
ADJUSTABLE KNUCKLE (2AF, 3AF)



TORQUE TO 25 FT LB (DO NOT EXCEED); THIS SHOULD NOT BE EXCEEDED AS IT COULD CAUSE DAMAGE.
THIS PRODUCT WAS DESIGNED TO MOUNT TECHLIGHT PRODUCT WEIGHING UP TO 65 POUNDS. ANY
ATTEMPT TO EXCEED THIS WEIGHT AMOUNT MAY CAUSE FAILURE.

TECHLIGHT FIXTURE MOUNTING INSTRUCTIONS

EXTRUDED ARM (SSA-S, SSA-M, SSA, VSA-S, VSA)



THESE INSTRUCTIONS DO NOT COVER ALL DETAILS OR VARIATIONS IN EQUIPMENT, NOR DO THEY PROVIDE FOR EVERY UNCERTAINTY RELATED TO INSTALLATION, OPERATION, MAINTENANCE, OR MOUNTING CONTINGENCY. SHOULD SPECIFIC PROBLEMS OCCUR THAT ARE NOT COVERED SUFFICIENTLY FOR THE PURCHASER'S PURPOSE, CONTACT TECHLIGHT FOR ADDITIONAL PRODUCT OR APPLICATION INFORMATION. IMPROPER INSTALLATION AND/OR UTILIZATION MAY VOID MANUFACTURER'S WARRANTY.

www.techlightusa.com

Techlight 2707 Satsuma Drive, Dallas, TX 75229 PH: 214.350.0591 FX: 214.350.9137