

FEATURES & SPECIFICATIONS

DESCRIPTION — The RC9R is an 9" LED, Non-IC Commercial Flat Frame-in Kit and is available with multiple Trim styles. Designed for use in non-insulated ceilings, Insulation material must be kept a minimum of 3" from fixture. Available with a 14W, 23W, 30W or 45W high efficacy LED engine and universal, dimmable drivers. The special optical diffuser produces high lumen transmission and even illumination. Suitable for Wet Locations.

MOUNTING FRAME — Galvanized steel construction. Housing adjusts for ceilings up to 1-1/4" thick.

LED MODULE & TRIM — Painted, extruded aluminum heat sink designed to facilitate efficient heat dissipation for superior thermal management and reliability. LED engine includes LED, heat sink and lens assembly. Heavy gauge aluminum reflector anodized in clear haze or white paint finishes. Multiple trim styles and finishes are available.

LED DRIVER – Universal, 120~277V input, high efficacy drivers with dimming capability by a Triac 120V low voltage electronic dimmer switch. Contact factory for 0-10V dimming availability. Drivers feature power factor >.90, THD <20% with integral thermal protection to sense over temperature or electrical issues. Driver mounts externally to the module to allow future replacement or upgrading if desired.

BAR HANGERS – 24" Bar Hangers provide stability and support on joists and T-Bar Grid ceilings. Housing can be positioned at any point within 24" joist spacing. Score lines allow easy "bend & snap-off" shortening for 12" joist spacing.

JUNCTION BOX — Listed for through branch circuit wiring. (Max.8 No 12 AWG 90°C branch circuit conductors: 4 in, 4 out). (5) 1/2" knockouts with pry-out slots and (4) knockouts with Romex cable clamps. Ground wire provided on J-box.

OPTIONS – Emergency battery back-up : Available in mounted to fixture or remote, adjacent to luminaire (consult with factory for space requirements).

LIMITED WARRANTY - LED Module: 5 years/50K hours. Product/Driver: 3 years

LISTING - cETLus Wet Location. ENERGY STAR. California Title 24

ORDERING INFORMATION

Choose the bold face options for the appropriate luminaire configuration for your application and enter on the line above each fixture attribute. Accessories may be factory installed, depending on the particular accessory chosen, but still be ordered as a separate line item.

Series	Housing Height	Length & Width	Ceiling Cut-out
RC9R	8.312"	15.375" x 11.312"	9" - 0.75"

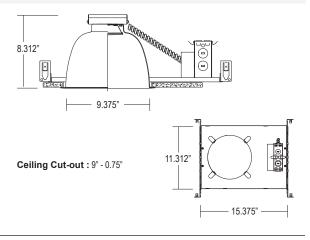
Catalog Number	
Project	Туре



120V-277VAC LED 9", Non-IC, Commercial Flat Frame-in Kit Down Light with interchangeable Reflector Trims

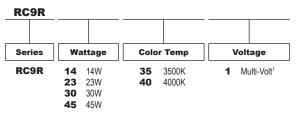
RC9R





Example: RC9R 14 35 1

TK RC9R 01 HC WH ** Consult factory for other Color Temperatures and Finishes

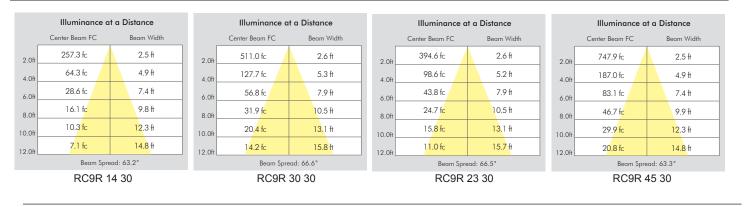


Accessories (Order as separate line items)

TK RC6R 01 HC WH Specular Open Reflector

NOTES 1 Multi-Volt is 120/277V

PHOTOMETRICS



EPA RATINGS (ft²)

SPE	CIFICATION				• Triac Approved Dimmers	
Input Voltage	120-277VAC				* Lutron: NovaT (Ntelv 300&600)	
Wattage (+/-5%)	14W	23W	30W	45W	Diva (Dvelv-300P&303P)	
Lumen (+/-5%)	935	1,700	2,195	3,370	* Leviton: Acenti: Ate06-1Lw * Leviton Trimatron #705W (incandescent)	
Efficacy (LPW)	66.8	73.9	73.2	74.9		
Beam Angle	63.2°	66.5°	66.6°	63.3°	 0-10V Approved Dimmers 	
CRI (Typical)	80				* Lutron: Nova 🛞 0-10V : NTFTV	
CCT (Color +/-5%)	3500K and 4000K		K	Diva® 0-10V:DVTV * Leviton: Decora 0-10V: IP710DL		
Dimming	Triac (Standard), 0-10V			-10V		
LED Module	5 yr/50K hr				Consult tech. service or factory for additional dimmers	
Environment	Wet Location					

TRIM ACCESSORIES





WARNING: Maintenance performed including the replacement of LED bricks while power is still supplied to the lumenaire may result in system failures and will void the warranty.



Techlight, Inc. 2707 Satsuma Drive Dallas, TX, 75229 Phone: 214-350-0591, 800-225-0727, Fax: 214-350-9137 www.techlight.com