

Catalog Number	
Project	Туре

#### **FEATURES & SPECIFICATIONS**

**APPLICATION**—The Genesis Gen2 line of LED Lanscape Bullets are the most versatile LED fixtures on the market today. Various beam spreads and wattages allow for a customized finish to any property. The high end residential grade system was designed for low voltage operation residential applications.

**CONSTRUCTION** — The housing is made of compression molded fiber reinforced polyester composite. The color impregnated SR2 composite will not flake or peal. The LED light source is housed within a aluminum LED body with heat dissipating fins. An anti-siphon chamber is molded into the housing to keep internal electrical components from coming into contact with ground water. Multiple ring/guard assemblies are available for a customized finish.

**OPTICAL SYSTEM** — Techlight's proprietary OpticapSystem™ utilizes interchangeable optical lenses & reflectors to increase fixture lumen output efficiency. The system is provided with a high performance convex lenticular prismatic flood or a plano-convex spot optical lens. The flood & spot optical lenses are molded from low iron tempered glass. A 96% reflective UV stabilized injection molded reflector is included with each system. A variety of glass color filters are available to meet the designers specific color control needs. The composite guard rotates 360° for glare control.

**ELECTRICAL SYSTEM** — NOTE: A Techlight Surge Protector must be incorporated into the LED system at the beginning of each circuit as a minimum. Failure to do so will void the system warranty. Fixture operates at 9-16VAC or 9-24VDC input voltage. A 23 watt LED source provides approximately 1023 (CW) Lumens of light.

# TDB3W SERIES

## Genesis Gen2 LV Medium LED Burial Light



**MOUNTING** — Fixtures are designed to be in-ground burial lights and should be installed according to the installation instructions made available by Techlight. Proper drainage and substrate must be provided for water to flow freely through the well sleeve. A ¾" conduit entry is supplied into the anti-siphon chamber of the housing. Conrete pour kits available (see Accessories).

 $\textbf{LISTINGS} - \text{ETL listed for wet locations (IP67)}. \text{ Meets US and Canadian safety standards. } 40^{\circ}\text{C to }40^{\circ}\text{C ambient operation.}$ 

## **ORDERING INFORMATION**

Choose the bold face options for the appropriate luminaire configuration for your application and enter on the line above each fixture attribute. Accessories may be factory installed, depending on the particular accessory chosen, but still be ordered as a separate line item.

#### EXAMPLE:

## TDB3W FL 23 NW LV CR CL

TDB3W						
SERIES	DISTRIBUTION	WATTAGE	COLOR TEMP	VOLTAGE	RING/GUARD	LENS
	<b>FL</b> = Flood (60°) <b>SP</b> = Spot (20°)	<b>23</b> = 23W	CW = Cool White NW = Neutral White WW = Warm White	<b>LV</b> = 9-16VAC = 9-24VDC	CR = Composite Ring BR = Brass Ring SR = Stainless Steel Ring CG = Composite Guard	FL = Flat Lens CL = Convex Lens SL = Slip Resistant Lens

## ACCESSORIES (Order as separate line items)

102552¹ 10kV Surge Protector PK2 Concrete Pour Kit

TDB2AFD TDB3W Anti Floatation Device

## **NOTES**

1 = A Techlight Surge Protector must be incorporated into the LED system at the beginning of each circuit as a minimum. Failure to do so will void the system warranty.





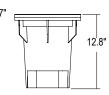




## **AVAILABLE FIXTURE DIMENSIONS**

Dimensions shown are for fixture bodies only. Mounting ptions must be ordered separately.





## **FIXTURE TRIM OPTIONS**

Composite Ring





Stainless Steel Ring

Composite Guard



Flat Lens





Slip Resistant Lens



## **ADDITIONAL FIXTURE ACCESSORIES**

#### **GL2CAPCVXFLDREFL**

60° Flood OpticapSystem Field Installable Flood Option









TDB3W Anti Floatation Device







PK3 Concrete Pour Kit



#### **GL2CAPSPOPTREFL**

20° Spot OpticapSystem\* Field Installable Spot Optic



Change the optic on the ob by simply swapping





**PSJ183** 18 Gauge Lead Wire (Color Coded)



#### **LEDLB120LENS**

Blue Glass Lens Filter (each)



#### **TRANSFORMERS**



**ELV300** ELV600

300W AC Low Voltage Enclosure 600W AC Low Voltage Enclosure 900W AC Low Voltage Enclosure ELV1200 1200W AC Low Voltage Enclosure

ELV300 thru ELV1200 are 120VAC-11-15VAC magnetic stepdown xformers. They have 11, 12, 13, 14, 15VAC outputs. The 600W, 900W, & 1200W units have 2ea, 3ea, & 4ea 300W rated output circuits respectively. They are enclosed in a aluminum NEMA raintight enclosure polyester powder coated BK finish.



LVSS600

**LVSS300** 300W SS AC Low Voltage Enclosure 600W SS AC Low Voltage Enclosure LVSS900 900W SS AC Low Voltage Enclosure LVSS1200 1200W SS AC Low Voltage Enclosure

LVSS300 THRU LVSS1200 are 120VAC-11-15VAC magnetic stepdown xformers. They have 11, 12, 13, 14, 15VAC outputs. The 600W, 900W, & 1200W units have 2ea, 3ea, & 4ea 300W rated output circuits respectively. They are enclosed in a stainless steel NEMA raintight enclosure, with natural finish.



#### ELV300MV24DCSS

300W DC Transformer in a Stainless Steel Enclosure

Output	Input	Output	Max.	Typical	Power Factor	
Voltage	Voltage Range	Current Range	Output Power	Efficiency (1)	110Vac	220Vac
24 Vdc	90 ~ 305 Vac	0 ~ 12.5 A	300 W	91%	.99	.96



#### ELV500MV24DCSS

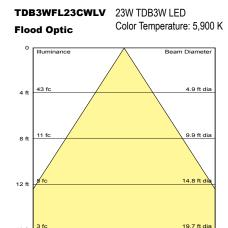
500W DC Transformer in a Stainless Steel Enclosure

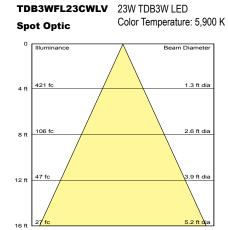
Output	Input	Output	Max.	Typical	Power Factor	
Voltage	Voltage Range	Current Range	Output Power	Efficiency (1)	110Vac	220Vac
24 Vdc	175 ~ 305 Vac	0 ~ 20.83 A	500 W	94%	.99	.96

The ELV150MV24DCSS thru ELV500MV24DCSS are 120-277VAC - 24VDC electronic power supplies. They are equipped with surge protection, and are enclosed in a stainless steel NEMA raintight enclosure with natural finish. The data listed for these power supplies is correct. Just need to add the 150W version.

# **PERFORMANCE**

# **ILLUMINANCE CONE DIAGRAMS**





\*Deliverd lumens shown do not include light loss due to the fixture grill or lens.

Firetura	Color Tomp	36W Lumen Output		
Fixture	Color Temp	FL	SP	
	CW (5900K)	916	1023	
TDB3W	NW (4000K)	844	942	
	WW (3000K)	809	903	