

Features & Specifications

Application

The ED Indirect Luminaire is a classically styled fixture fit for any interior. They are designed to be pendant mounted via a rigid or cord pendant making them adaptable for a number of ceiling types and applications. This fixture is ideal for offices, libraries, schools, etc.

Features

The fixture is a indirect light fixture. The fixture is ideal for indirect general illumination with no glare and an aesthetically pleasing housing. Provided with a ribbed acrylic diffuser.

Construction

The housing is constructed of rigid extruded aluminum to provide a light weight load to ceilings. Fixtures can be individually mounted or installed in a continuous row.

Electrical System

120/277 volt, 50/60 Hz. 480/347 volt available upon request. Comes standard with instant start electronic ballast for T8 applications.

Finish


Post painted housing and components with a Lighting White Polyester type paint which has a UV stabilizer included with a 93% reflectivity. Raw steel goes through our custom wash system with a mild solvent and pre treatment "rust inhibitor" before passing through a preheat oven. After the paint is applied the fixture then passes through the cure oven for maximum adhesion. Each fixture is painted to a minimum of 2-3 mil thickness for extra durability.

Catalog Number

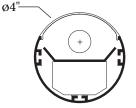
Project

Туре

ECLIPSE SERIES ED 4" ROUND LUMINAIRE



DIMENSIONS



Please contact your Horizon Sales Representative for more information. All dimensions subject to change without notice.

Ordering Nomenclature

Ex: (ED 4" Round, 1 Lamps, F32T8, White Finish, Lens, Stand-Alone Unit, Multi-Volt = ED1321D)

ED (P For tandem double-length unit, add suffix T Ex: EDT b fib fib	PER CROSS SECTION 1 (Tandem fixture bodies will have two cross sections per fixture doubling the length and number of lamps	WATTAG E/TYPE 14 - 14W T5, 22" 17 - 17W T8, 24" 24 - 24W T5ho, 22" 28T5 - 28W T5, 46" 28T8 - 28W T8, 48" 32 - 32W T8, 48" 34HO - 60W 800mA, 48" 54 - 54W T5HO, 46"	DIFFUSER 1 - Lens 2 - Baffle	FIXTURE COLOR BLANK - White T - Titanium B - Black SP - Special	VOLTAGE D - Multi-Volt 1 - 120V 2 - 277V 3 - 347V 4 - 480V *Multi-Volt is 120/277V	BALLAST FACTOR BLANK - Normal H - High L - Low	FIXTURE TYPE BLANK - Stand Alone Unit ER - End of Run BR - Beginning of run BR - Intermediate	OPTIONS P - Program Start EB5 - 500 Lumen Emergency Ballast EB7 - 700 Lumen Emergency Ballast EB14 - 1400 Lumen Emergency Ballast EB30 - 3000 Lumen Emergency Ballast FBF - Fast-Blow Fuse SBF - Slow-Blow Fuse WH34-Wiring Harness 3-Wire 4-Foot WH44-Wiring Harness 3-Wire 4-Foot WH54-Wiring Harness 3-Wire 8-Foot WH48-Wiring Harness 3-Wire 8-Foot WH58-Wiring Harness 5-Wire 8-Foot WH58-Wiring Harness 5-Wire 8-Foot
nu	per figd and							WH54- Wiring Harness 5-Wire 4-Foot WH38- Wiring Harness 3-Wire 8-Foot WH48- Wiring Harness 4-Wire 8-Foot

Row Length Information

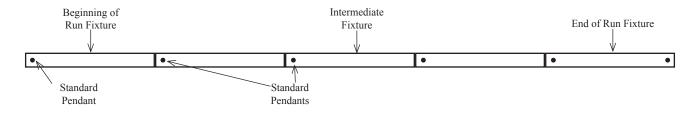
To aid in determining the correct bill of material for your order. Please list the row length on the purchase order as such:

Row Length = 16 feet For multiple rows please list out the individual row lengths for each row as such:

Row 1 = 16 feet Row 2 = 20 feet



ECLIPSE SERIES ED 4" ROUND LUMINAIRE



Pendants

 Part Number
 Description

 PMNWXX
 Rigid pendant (May be used as a power feed)

 "XX" Denotes pendant length. Order as 12", 18", or 24" lengths. Custom lengths available upon request.

 Pendant hangers needed for beginning of each row, for each connection poin in a continuous row and for the end of each row.

 CPNWXX
 Aircraft hanger pendant - no power feed

 CPWWXX
 Aircraft hanger pendant with power feed wireway

 "XX" Denotes pendant length. Order as 50", 100", 150" or 200" lengths.

Cord pendants may be field cut for custom lengths. Specific lengths available over 200" available upon request.

Typical Row Configurations

	Row Length	2′	4′	6′	8′	10′	12′	14′	16′	18′	20′	22′	24′	26′	28′	30′	32′	34′	36′	38′	40′	42′	44′	46′	48′
Fixture Length	2′	1		1		1		1		1		1		1		1		1		1		1		1	
	4′		1	1			1	1			1	1			1	1			1	1			1	1	
	8′				1	1	1	1	2	2	2	2	3	3	3	3	4	4	4	4	5	5	5	5	6
Total Pendants Needed		2	2	3	2	3	3	4	3	4	4	5	4	5	5	6	5	6	6	7	6	7	7	8	7