



Catalog Number

Project

Туре

FEATURES & SPECIFICATIONS

POLE - The pole shaft is fabricated from hot rolled carbon steel having a minimum yield of 46,000 PSI and conforms to ASTM A500 grade C requirements. The shaft construction is a single piece of formed steel welded longitudinally. The hand hole is located 1' 6" above the pole base. A ground lug is provided standard.

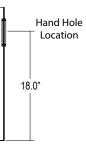
FINISH - A Super Durable Polyester powder coat finish is electrostatically applied in our state of the art paint facility. Standard colors available: Black, Bronze, US Green, White. Custom colors available upon request. Galvanizing treatments available upon request. Additional warranty extensions available with these treatments.

Technical Data

Nominal Pole Height	20'-0" Above Grade		
Shaft Dimensions	25' x 4"		
Wall Gauge	7 Gauge		
Est. Shipping Weight	253 lbs		

Max EPA (1.3 Gust)

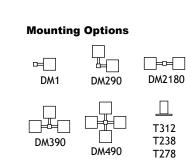
90 mph	15.0
100 mph	11.3
110 mph	8.6
120 mph	6.5
130 mph	4.9
140 mph	3.6

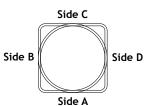




20' Steel 4" Square 7 Gauge **Direct Burial Pole**

SSPDB SERIES





Drilling Locations

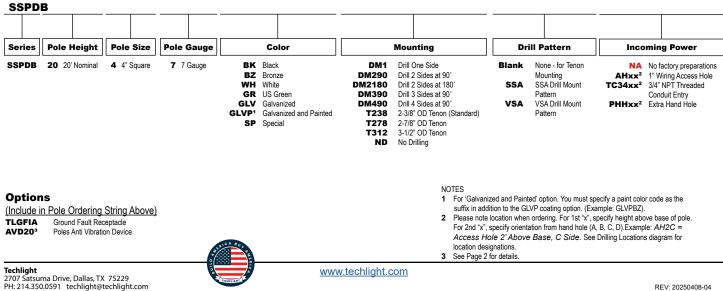
Sides	Α	В	С	D
Hand Hole	Х			
DM1	Х			
DM290	Х	X		
DM2180		X		Х
DM390	Х	X		Х
DM490	Х	X	Х	Х

ORDERING INFORMATION

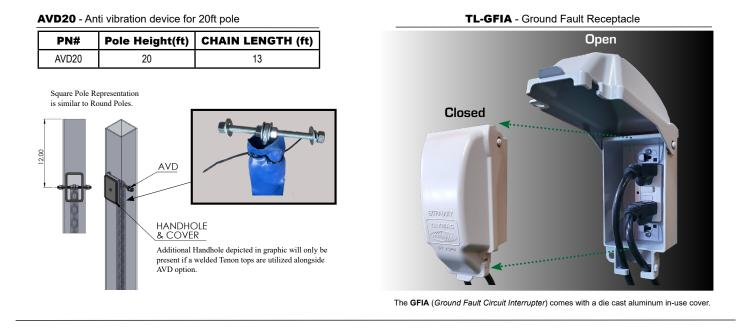
Choose the bold face options for the appropriate pole configuration for your application and enter on the line above each pole attribute. Accessories may be factory installed, depending on the particular accessory chosen, but must still be ordered as a separate line ite

Example: SSPDB 20 4 7 BZ T238 NA

(NA) is factory default for below grade drilling, unless otherwise specified in the ordering nomenclature under "Incoming Power".



Accessories (Order as separate line items)



For Refrence Only: The ASCE 7 Hazard Tool is the official source of information for pole selection when identifying wind speed zone limits within North America.