



Catalog Number	
Project	Туре

FEATURES & SPECIFICATIONS

POLE - The pole shaft is fabricated from hot rolled carbon steel having a minimum yield of 46,000 PSI and conforms to ASTM A500 grade C requirements. The shaft construction is a single piece of formed steel welded longitudinally. The hand hole is located 1' above the pole base. A ground lug is provided standard.

FINISH — A Super Durable Polyester powder coat finish is electrostatically applied in our state of the art paint facility. Standard colors available: Black, Bronze, US Green, White. Custom colors available upon request. Galvanizing treatments available upon request. Additional warranty extensions available with these treatments.

24' Steel 4" Square 7 Gauge **Direct Burial Pole**

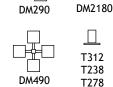
SSPDB SERIES

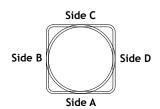


Mounting Options œ□

DM1

DM390





Drilling Locations

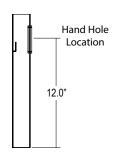
Sides	Α	В	С	D
land Hole	Х			
DM1	Х			
DM290	Х	Х		
DM2180		Х		Χ
DM390	Х	Х		Х
M490	Х	Х	Х	Х
	MANUTE OF THE PROPERTY OF T	Hand Hole X DM1 X DM290 X DM2180 DM390 X	Hand Hole X DM1 X DM290 X X DM2180 X DM390 X X	Aland Hole X DM1 X DM290 X X DM2180 X DM390 X X

Technical Data

Nominal Pole Height	24'-0" Above Grade
Shaft Dimensions	30' x 4"
Wall Gauge	7 Gauge
Est. Shipping Weight	326 lbs

Max EPA (1.3 Gust)

	<u>'</u>
90 mph	9.5
100 mph	6.6
110 mph	4.5
120 mph	2.9
130 mph	1.7
140 mph	0.7

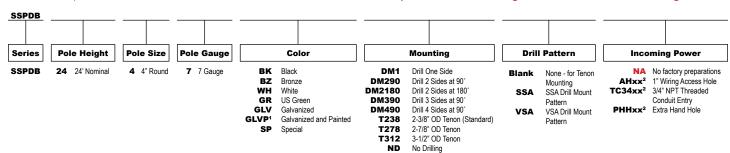


ORDERING INFORMATION

Choose the bold face options for the appropriate pole configuration for your application and enter on the line above each pole attribute. Accessories may be factory installed, depending on the particular accessory chosen, but must

Example: **SSPDB 24 4 7 BZ T238 NA**

(NA) is factory default for below grade drilling, unless otherwise specified in the ordering nomenclature under "Incoming Power".



Options

(Include in Pole Ordering String Above) TLGFIA Ground Fault Receptacle AVD25 Poles Anti Vibration Device

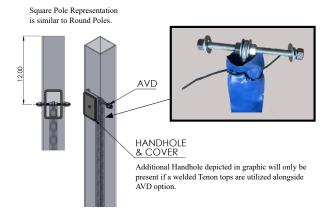
NOTES

- For 'Galvanized and Painted' option. You must specify a paint color code as the suffix in addition to the GLVP coating option. (Example: GLVPBZ).
- Please note location when ordering. For 1st "x", specify height above base of pole. For 2nd "x", specify orientation from hand hole (A. B. C. D), Example: AH2C = Access Hole 2' Above Base, C Side. See Drilling Locations diagram for location designations
- 3 See Page 2 for details.


SSPDB SERIES 24' Steel 4" Square 7 Gauge Direct Burial Pole

AVD25 - Anti vibration device for 24ft pole

PN#	Pole Height(ft)	CHAIN LENGTH (ft)
AVD25	24	16.5



TL-GFIA - Ground Fault Receptacle



The **GFIA** (Ground Fault Circuit Interrupter) comes with a die cast aluminum in-use cover.

For Refrence Only: The ASCE 7 Hazard Tool is the official source of information for pole selection when identifying wind speed zone limits within North America.

https://ascehazardtool.org/