



. F R	Catalog Number	
	Project	Туре

# **FEATURES & SPECIFICATIONS**

**POLE** — The pole shaft is fabricated from hot rolled carbon steel having a minimum yield of 55,000 PSI and conforms to ASTM A572 Grade 55 or A595 Grade A requirements. The shaft construction is a single piece of formed steel welded longitudinally. The hand hole is located 1' above the pole base. A ground lug is provided standard.

**ANCHOR BASE** — The anchor base is fabricated from a structural quality hot rolled carbon steel plate that has a minimum yield strength of 36,000 PSI. The anchor base telescopes the pole shaft and has a circumferential weld on the top and bottom.

**BASE COVER** — A full base cover is provided which encapsulates the base plate and anchor bolts to provide a clean transition from pier to pole.

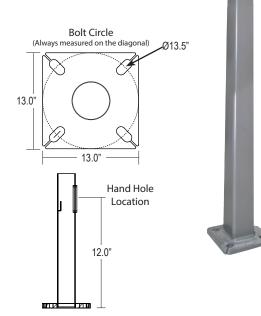
**FINISH** — A Super Durable Polyester powder coat finish is electrostatically applied in our state of the art paint facility. Standard colors available: Black, Bronze, US Green, White. Custom colors available upon request. Galvanizing treatments available upon request. Additional warranty extensions available with these treatments

### **Technical Data**

Nominal Pole Height	30'-0"
Shaft Dimensions	Base OD 7.13" Top OD 3.83"
Wall Gauge	7 Gauge
Bolt Circle	13.5"
Bolt Size	1" x 36" x 4"
Base Plate Dimensions	13.0" sq. x 1.25" thk.
Est. Shipping Weight	431 lbs

#### Max EPA (1.3 Gust)

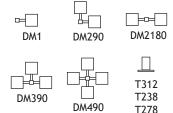
90 mph	21.6
100 mph	17.3
110 mph	13.6

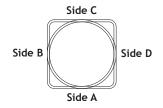


# 30' Steel Square Tapered 7 Gauge Pole

# **STP SERIES**

# **Mounting Options**





#### **Drilling Locations**

Sides	Α	В	С	D
Hand Hole	Χ			
DM1	Χ			
DM290	Х	Х		
DM2180		Х		Х
DM390	Х	Х		Х
DM490	Х	Х	Х	Х

# ORDERING INFORMATION

Choose the bold face options for the appropriate pole configuration for your application and enter on the line above each pole attribute. Accessories may be factory installed, depending on the particular accessory chosen, but must still be ordered as a separate line item.

**Pole Shaft Base** 

NOTE: ANCHOR BOLT KITS MUST BE ORDERED AS A SEPARATE LINE ITEM. EACH KIT IS PROVIDED WITH A RIGID TEMPLATE FOR INSTALLATION. SEE ACCESSORIES FOR KIT PART NUMBERS. PLEASE NOTE ON PURCHASE ORDER IF ANCHOR BOLTS AND TEMPLATES ARE TO BE PRE-SHIPPED.

BK Black
BZ Bronze
WH White
GR US Green
GLV Galvanized
GLVP¹ Galvanized and

Pole Gauge

GR US Green
GLV Galvanized
GLVP¹ Galvanized and Painted
SP Special

Example: **STP 30 7.13 7 BZ T238** 

Mounting **Drill Pattern** DM1 Drill One Side Blank None - for Tenon **DM290** Drill 2 Sides at 90° Mounting **DM2180** Drill 2 Sides at 180° **SSA** SSA Drill Mount DM390 Drill 3 Sides at 90° Pattern **DM490** Drill 4 Sides at 90° VSA Drill Mount 2-3/8" OD Tenon (Standard) T238 Pattern 2-7/8" OD Tenon T278

#### NOTES

1 For 'Galvanized and Painted' option. You must specify a paint color code as the suffix in addition to the GLVP coating option. (Example: GLVPBZ).

3-1/2" OD Tenon

No Drilling

- 2 Please note location for additional hand hole when ordering. See Drilling Locations diagram for location designations.
- 3 See Page 2 for details.

T312

ND

4 BABA Compliant: All of the iron, steel, manufactured products, and construction materials used are produced in the United States.

## **Options**

STP

#### Accessories

(Include in Pole Ordering String Above) (Order as separate line items)

TLGFIA Ground Fault Receptacle KAB136G135R AB Kit (

TLGFIA Ground Fault Receptacle
PHH<sup>2</sup> Additional Hand Hole
AVD30<sup>3</sup> Poles Anti Vibration Device

KAB136G135RUSA4

AB Kit (4) 1" x 36" Galvanized Bolts and Rigid Template USA Anchor Bolt Kit part for the Anchor Bolts+Template

Techlight

2707 Satsuma Drive, Dallas, TX 75229 PH: 214.350.0591 EMAIL: Techlight@techlight.com

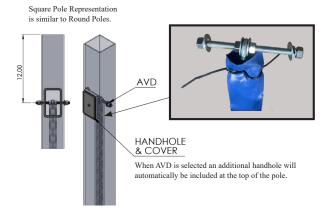


# STP SERIES 30' Steel Square Tapered 7 Gauge Pole


Accessories (Order as separate line items)

AVD30 - Anti vibration device for 30ft pole

PN#	Pole Height(ft)	CHAIN LENGTH (ft)
AVD30	30	20



TL-GFIA - Ground Fault Receptacle



The GFIA (Ground Fault Circuit Interrupter) comes with a die cast aluminum in-use cover.

**For Refrence Only:** The ASCE 7 Hazard Tool is the official source of information for pole selection when identifying wind speed zone limits within North America.

https://ascehazardtool.org/